Current Transducer CT 50-T

For very accurate measurements of currents : DC, AC, pulsed..., with a galvanic isolation between the primary circuit (high power) and the secondary circuit (electronic circuit).





Electrical data

I _{PN}	Primary nominal r.m.s. current	50	А
I _P	Primary current, measuring range	0 ± 75	Α
ν _{ουτ}	Analog output voltage	5	V
K	Conversion ratio	50 A / 5 V	
R	Load resistance	> 500	Ω
C	Capacitance loading	£5	nF
t _c	Output short-circuit duration ¹⁾	∞	s
V _c	Supply voltage (± 5 %)	± 15	V
I _c	Current consumption	90 + V _{ουτ} / R _L	mΑ
Ň	R.m.s. voltage for AC isolation test, 50 Hz, 1 mn	6	kV

Accuracy - Dynamic performance data

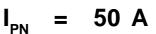
X _G	Overall accuracy @ $\mathbf{I}_{_{\mathrm{PN}}}$	- 25°C + 70°C	± 0.1		%
v _o	Offset voltage @ I _P =0	T _A = 25°C - 25°C + 70°C	Тур	Max ± 0.4 ± 0.6	mV mV
f	Frequency bandwidth (- 3 dB)			500	

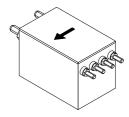
General data

T _A T _s m	Ambient operating temperature Ambient storage temperature Mass Standards ²⁾	- 25 + 70 - 40 + 85 670 EN 50178
	Standards 2)	EN 50178

<u>Notes</u> : ¹⁾ If the short-circuit has a duration more than 1 s, the primary current of the supply voltage must be interrupted for a short time to restore the transducer to proper working order. The internal protection is done by PTC resistors

²⁾ A list of corresponding tests is available





Features

- Closed loop (compensated) current transducer
- Insulated plastic case recognized according to UL 94-V0
- Patent pending.

Advanced features

- f = 500 kHz
- $\mathbf{X}_{G} = \pm 0.1 \%$ (- 25°C .. + 70°C).

Advantages

- Excellent accuracy
- Very good linearity
- Low temperature drift
- Optimized response time
- Wide frequency bandwidth
- No insertion losses
- High immunity to external interference
- Current overload capability.

Applications

°C

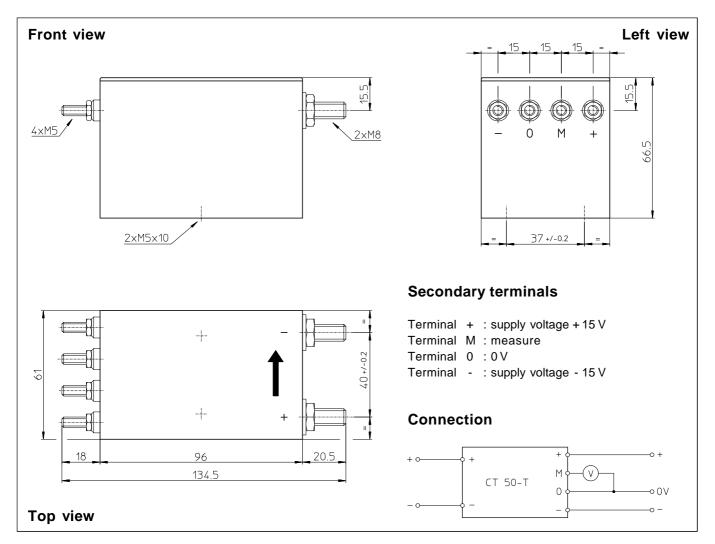
°C

g

- AC variable speed drives and servo motor drives
- Static converters for DC motor drives
- Battery supplied applications
- Uninterruptible Power Supplies (UPS)
- Switched Mode Power Supplies (SMPS)
- Power supplies for welding applications.



Dimensions CT 50-T (in mm. 1 mm = 0.0394 inch)



Mechanical characteristics

- General tolerance
- Fastening
- Connection of primary Fastening torque
- Connection of secondary Fastening torque

± 0.3 mm

2 x M5 screws M8 threaded studs 9 Nm or 6.63 Lb - Ft M5 threaded studs 2.2 Nm or 1.62 Lb - Ft

Remarks

- V_{OUT} is positive when I_{P} flows in the direction of the arrow.
- This transducer induces into the primary circuit a square wave of 7 mV amplitude (frequency » 220 Hz). This voltage can induce an AC current in the primary if the primary impedance is low.
- This is a standard model. For different versions (supply voltages, turns ratios, unidirectional measurements...), please contact us.

LEM reserves the right to carry out modifications on its transducers, in order to improve them, without previous notice.